 le	Ν	о.	:
 -	•••	• •	•



#### B421 4-Cell Ni-MH PPB Specification

GP version

### 1 Scope:

This is a Ni-MH battery charger and power bank with 2 channels. If no other specified on the test condition, all of the data specified are at room temperature -23°C, voltage and current are tested at the point of the input and the batteries contact plates

- 2 Rated input voltage/current: DC 5.0V/1.0A min.
- 3 Rated charging current (average current at DC 5.0V 1.0A min., @ Battery voltage as 2\*1.4V)

AA size: 400mA+/-10%

AAA size: 320mA+/-10%

4 Charge time: (input DC 5.0V 1.0A min.)

2000mAh AA battery, About 360 min.

800mAh AAA battery, About 180 min.

5 Trickle charge current (input DC 5.0V)

AA/AAA size: about 50mA.

- 6 Application: can charge 2/4 pcs Ni-MH AA/AAA batteries
- 7 Indication (2pcs green color LED):

Condition	LED Indication	
Condition	Green	
No battery inserted	OFF	
Power on	Four LEDs ON for 0.5s & then all OFF	
Charging in progress	LED flashes at 0.5 Hz	
Charging is finished and into trickle charge	ON	
Bad/ Primary battery inserted	Flashes at 3.3 Hz	

File No.:	Version: A.0	Page: 3/5	CDÌ
	B421 4-Cell Ni-MH PPB S	pecification	
	GP version		

- 8 Battery leakage current: 100uA max.
- 9 Termination mode
  - 9.1 Safety timer: 8hr. +/-10%
  - 9.2 –dv
- 10 Protection

Reverse polarity protection

Primary battery protection

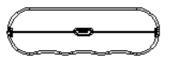
File No.:	Version: A.0	Page: 4/5	
	·	· · · · ·	
	B421 4-Cell Ni-MH PPB S	pecification	


# 11 ENVIRONMENTAL COMPLIANCE


- 11.1 Operating temperature range : 0-35 degC
- 11.2 Storage temperature range : -25-60 degC
- 11.3 ROHS/REACH compliance

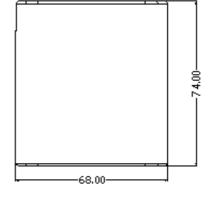
# 12 SAFETY & EMC COMPLIANCE

- 12.1 Electrostatic Discharge : IEC61000-4-2
- 12.2 Radiation Emission & Immunity : EN55022/55024
- 12.3 FCC: 4 CFR Part 2 and Part 15 Class B
- 13 Outline dimension









Unit: mm; Tolerance:±0.4;

Outline



#### B421 4-Cell Ni-MH PPB Specification

GP version

### 14 MECHANICAL CHARACTERISTICS

- 14.1 Drop resistance : No visibly damaged at 1m & 6 times, on concrete floor. No defects that would impair normal operations.
- 14.2 Assembly test with charging station: Durability for insertion and withdrawal : 1000 cycles, cycle rate of 360 cycles per hour. No visibly damaged, No defects that would impair normal operations.
- 14.3 Protection from reverse insertion of battery : No positive terminal electrical contact
- 14.4 Pull force with inserted GP 2600mAH NiMH battery <15N
- 14.5 Compressed strength with inserted GP 1300mAH NiMH battery : No dropping of when the unit having battery facing the floor without Battery Cover.
- 14.6 USB Connectors
  - 14.6.1 Durability for insertion and withdrawal : 1000 cycles, cycle rate of 500 cycles per hour if using auto tester, 200 cycles per hour if manual
  - 14.6.2 No visibly damaged, No defects that would impair normal operations
  - 14.6.3 Meet the insertion & withdrawal force requirement after 1000 cycles at a maximum rate of 12.5mm/min. (refer to USB requirements)
    - 14.6.3.1 MicroB insertion force < 35N
    - 14.6.3.2 MicroB withdrawal force > 8N
  - 14.6.4 Good visible alignment
- 14.7 Cosmetic & Graphics : Detail requirement defined by ID Design Team
  - 14.7.1 No visible scratch & dirt & flashes & chromatic aberration on surface.
  - 14.7.2 Assembly gap of all mating parts : no movable gap
  - 14.7.3 Graphic & printing robustness & endurance : refer GP PQ